

PERMIT RMMK-24-___ **APPLICATION FOR DEVELOPMENT PERMIT**

1) A	Applicant (Must be	registered owner):				
R	Registered Owner					
N	Mailing Address					
C	Contact Number		Email			
2) P	Property (Civic or Le	gal or Land Location):				
C	Civic or Jobsite Addre	ess ————				
L	_ot	_ Blk	Plan		_	
P	Part	_Section	Township _		Range	W2
C	Certificate of Title No	0	Date			
3) L	ot Size:					
С	Dimensions			_ Area		
4) E	Existing Land Use:					

6) DOCUMENTS TO INCLUDE FOR ALL DEVELOPMENT APPLICATIONS

- a) Site Plan showing the following:
 - i) Site dimensions & shape, side yard, front yard & rear yard setbacks.
 - ii) Location, size and use of all existing and proposed buildings or structures & easements dimensioned to the site lines.
 - iii) Distance between Principal and Accessory Building.
- b) Site topography and special site conditions (which may require a contour map) including ponds, streams, other drainage runs, culverts, ditches, and any other drainage features.
- c) The location and size of trees and other vegetation, especially natural vegetation, street trees, and mature growth.
- d) Proposed on-site and off-site services.

7) TIMELINE

e) A Geo-Tech Report provided by an Engineer.

	a) Start Date:
	b) Estimated Completion Date:
8)	Other Information
9)	Mobile Homes: C.S.A. Z240 Approval Number
10)	Modular/RTM: C.S.A. Z277 Approval Number

11) Park Model Home: C.S.A. Z241 Approval Number ______

12) Modular date of Manufacture

Bulyea SK S0G 0L0 Bulyea SK S0G 0L0

Development Officer Telephone: 306-725-3258 Email: rm220devofficer@rm220.ca

13) DECLARATION OF A	APPLICANT		
l,	of the	of	
In the Province of	, do Sc	olemnly declare that the above st	atements contained
within the Application a	re true, and I make this	s solemn declaration conscientiou	usly believing it to be
true and knowing that it	is of the same force ar	nd effect as if made under oath, a	and by virtue of "The
Canada Evidence Act".			
I agree to indemnify and	hold harmless the Rui	ral Municipality of McKillop from	and against any claims,
demands, liabilities, co	sts, and damages rela	nted to the development under	taken pursuant to this
application.			
Date		Property Owner	

Office address: 103 Ashley Street P. O. Box 220

Mailing address: Bulyea SK S0G 0L0 Bulyea SK S0G 0L0 **Development Officer** Telephone: 306-725-3258 Email: rm220devofficer@rm220.ca

FOR M	IUNICIPAL OFFICE USE C	ONLY:				
RMMK	-24					
1.	Present Zoning:					
2.	Proposed Use(s):	•				
3.	Proposed Setbacks:	Front	Rear	Side 1	Side 2	
4.	Size of Building	Length	Width	Height		
5.	Application Status:	Meets Bylaw I	Requirement			
		•	t Bylaw Requirem			
Date				Developn	nent Officer	

Bulyea SK S0G 0L0 Bulyea SK S0G 0L0

Development Officer Telephone: 306-725-3258 Email: rm220devofficer@rm220.ca

FORM A - APPLICATION FOR BUILDING PERMIT

I hereby make applic	ation for	a permit to:	Constru Alter	ct	Permit No.	RMMK-24-	
			Reconst	ruct	Alt No.		
a building according Applicant (must be o			•	nd do	ocuments at	ttached to this appli	cation.
Registered Owner							
Mailing Address							
Contact Number			Email				
Property (Civic or Le	gal or Laı	nd Location):					
Civic Address		•					
Legal Description: I							
Land Description: Pa							
Certificate of Title No							٧٧2
Nature of work:							
Intended use of build							
Size of building:	Length _		Width		He	ight	
			Wid	lth o	f stairways:		
Number of ex	kits:			Wid	dth of exits:		
Foundation Soil Class	sification	Туре:					
Footings:		Mate	rial:			Size:	
Foundation:			rial:				
Exterior Walls:		Mate	rial:			Size:	
Roof:		Mate	rial:			Size:	
Studs:			rial:				
Floor Joists:		Mate	rial:			Spacing:	
Girders:		Mate	rial:			Spacing:	
Rafters:			rial:			Spacing:	
Chimneys:			er:				
			rial:				
Heating:		Lighti	ng:			Plumbing:	
Estimated Cost of (Construct	tion (excluding site):				
		ea (of largest store					
	Ü						
eby agree that it is n	ny respo	nsibility to ensure	compliance wit	n the	Act, Regul	lations, NBC, NECB	and the Bui
w and that I must cal	-	•	•				
e to allow the buildin	-	•	-		-		• •
	_		•			•	



Residential Permit Information Form (PIF)

Box 517 Stn. Main White City, SK S4L5B1 Ph: 306-536-1799 Fax: 306-781-2112 office@pro-inspections.ca

	Munic	sinal Office Us	eo Only		
Mumialuali		cipal Office Us	Se Uniy	D-:	
Municipali Development Approve	·			Date:	DMM/CO4
Geotech Require				umber:	RMMK-24-
Municipal Offici			Permit Expir	y Date: nature:	
					
<u>lr</u>	nformation Below 1	To Be Comple	ted By The Ap	plican	<u>t</u>
	Соі	ntact & Email Con			
Building Owner:			Home Pho	one:	
Mailing Address:			Cell Pho	ne:	
Email Address Owner:					
Contractor:			Busines	s:	
Contact Person:			Cell Pho	ne:	
Email Address Contractor	r:				
Signature:			Date:		
<u>-</u>					
I declare that I am the owner of			÷		oing to this building narmit
By signing above, I consent to		· ·			- ·
Please note that failure to rece to comply in all regards with th	·			•	• • • • • •
Building Code of Canada).	e building standards (Saska	itoriewan constituctio	or Code Act, Marilope	ai Dullullig	Dylaws, and National
Note that owners should alv	vavs include themselves of	on this form.			
Note that owners should alv	vays include themselves o		1		
	ways include themselves o	on this form. Jobsite Location	ı		
Note that owners should alv Civic Address:	ways include themselves o		1		
		Jobsite Location			
Civic Address:	ways include themselves of		Plane No		
Civic Address:		Jobsite Location			Meridian
Civic Address: Legal Land Location:	Lot(s)	Jobsite Location	Plane No		Meridian
Civic Address: Legal Land Location: or:	Lot(s)	Jobsite Location	Plane No		Meridian
Civic Address: Legal Land Location: or: Description:	Lot(s)	Jobsite Location Block Township	Plane No		Meridian
Civic Address: Legal Land Location: or: Description: Subdivision / Landmark:	Lot(s) Quarter Section	Block Township Project Details	Plane No		Meridian
Civic Address: Legal Land Location: or: Description: Subdivision / Landmark: * Please fill in Sections 1a)	Lot(s) Quarter Section plus 1b), or just Section	Block Township Project Details n 2)	Plane No Range		Meridian
Civic Address: Legal Land Location: or: Description: Subdivision / Landmark: * Please fill in Sections 1a) 1a) Single Family Dwellin	Quarter Section Plus 1b), or just Section g (Select One Permit Type	Block Township Project Details n 2) That Best Describes	Plane No Range	ne	
Civic Address: Legal Land Location: or: Description: Subdivision / Landmark: * Please fill in Sections 1a)	Lot(s) Quarter Section plus 1b), or just Section	Block Township Project Details n 2)	Plane No Range	ne	Meridian □ Duplex Unit
Civic Address: Legal Land Location: or: Description: Subdivision / Landmark: * Please fill in Sections 1a) 1a) Single Family Dwellin □ New Home	Quarter Section Plus 1b), or just Section g (Select One Permit Type	Block Township Project Details n 2) That Best Describes □ Post-Move	Plane No Range s the Dwelling) Modular Hor		□ Duplex Unit
Civic Address: Legal Land Location: or: Description: Subdivision / Landmark: * Please fill in Sections 1a) 1a) Single Family Dwellin □ New Home	Quarter Section Plus 1b), or just Section Gelect One Permit Type RTM	Block Township Project Details n 2) That Best Describes □ Post-Move	Plane No Range s the Dwelling) Modular Hor	ed to PBI	□ Duplex Unit
Civic Address: Legal Land Location: or: Description: Subdivision / Landmark: * Please fill in Sections 1a) 1a) Single Family Dwellin □ New Home 1b) Select Below ALL tha	Double Total Date of the Company of the Company (Select One Permit Type RTM) The Company of the	Block Township Project Details n 2) That Best Describes □ Post-Move	Plane No Range s the Dwelling) Modular Hor	ed to PBI □ Atta	□ Duplex Unit
Civic Address: Legal Land Location: or: Description: Subdivision / Landmark: * Please fill in Sections 1a) 1a) Single Family Dwellin New Home 1b) Select Below ALL that Basement Development	Double Total Date of the Company of the Company (Select One Permit Type RTM) The Company of the	Block Township Project Details n 2) That Best Describes □ Post-Move ND are included witt □ Attace (Ins.)	Plane No Range s the Dwelling) Modular Hor h the plans submitted ched Garage ulated)	ed to PBI □ Atta	□ Duplex Unit for Review: ched Garage
Civic Address: Legal Land Location: or: Description: Subdivision / Landmark: * Please fill in Sections 1a) 1a) Single Family Dwellin New Home 1b) Select Below ALL that Basement Development	Quarter Section Plus 1b), or just Section g (Select One Permit Type RTM At Pertain to this Permit AN Deck	Block Township Project Details n 2) That Best Describes □ Post-Move ID are included witt □ Attac (Ins) Required for Each P	Range So the Dwelling) Modular Hore h the plans submittee ched Garage ulated) Project type)	ed to PBI Atta (No	□ Duplex Unit for Review: ched Garage
Civic Address: Legal Land Location: Or: Description: Subdivision / Landmark: * Please fill in Sections 1a) 1a) Single Family Dwellin New Home 1b) Select Below ALL that Basement Development 2) Residential Building In Addition	Quarter Section Plus 1b), or just Section Quarter Section Plus 1b), or just Section Plus 1b,	Block Township Project Details n 2) That Best Describes □ Post-Move ND are included witt □ Attac (Ins) Required for Each P	Range The Dwelling) Modular Hore The plans submitted ched Garage ulated) Project type)	ed to PBI Atta (No	□ Duplex Unit for Review: ched Garage t Insulated) sement Development
Civic Address: Legal Land Location: or: Description: Subdivision / Landmark: * Please fill in Sections 1a) 1a) Single Family Dwellin \[\text{New Home} \] 1b) Select Below ALL that \[\text{Basement} \] Development 2) Residential Building (1)	Quarter Section Plus 1b), or just Section Quarter Section Plus 1b), or just Section Quarter Section Plus 1b), or just Section Plu	Block Township Project Details n 2) That Best Describes □ Post-Move ND are included witt □ Attac (Ins) Required for Each P	Range The Dwelling) Modular Hore The plans submitted ched Garage ulated) Project type)	ed to PBI Atta (No	□ Duplex Unit for Review: ched Garage t Insulated)
Civic Address: Legal Land Location: or: Description: Subdivision / Landmark: * Please fill in Sections 1a) 1a) Single Family Dwellin New Home 1b) Select Below ALL that Basement Development 2) Residential Building in Addition Renovation	Deck Project (Separate Permit is Attached Garage Roof Extension	Block Township Project Details n 2) That Best Describes □ Post-Move ID are included witt □ Attac (Ins: Required for Each P ge □ Deck	Plane No Range Sthe Dwelling) Modular Hor h the plans submitte ched Garage ulated) Project type) k room	ed to PBI ☐ Atta (No ☐ Bas	□ Duplex Unit for Review: ched Garage t Insulated) sement Development ondary Suite
Civic Address: Legal Land Location: Or: Description: Subdivision / Landmark: * Please fill in Sections 1a) 1a) Single Family Dwellin New Home 1b) Select Below ALL that Basement Development 2) Residential Building In Addition	Quarter Section Plus 1b), or just Section Quarter Section Plus 1b), or just Section Plus 1b,	Block Township Project Details n 2) That Best Describes □ Post-Move ID are included witt □ Attac (Ins: Required for Each P ge □ Deck	Plane No Range Sthe Dwelling) Modular Hor h the plans submitted ched Garage ulated) Project type) k room essory Building	ed to PBI ☐ Atta (No ☐ Bas	□ Duplex Unit for Review: ched Garage t Insulated) sement Development



Municipality:

Signature:

Residential Plan Review Checklist

Box 517 Stn. Main White City, SK S4L5B1 Ph: 306-536-1799 Fax: 306-781-2112 office@pro-inspections.ca

Project Information

Permit No:RMMK-24

Job Site Address:	Site Address: Project Type:													
Owner's Name:	Cell Phone:													
				Re	sid	ent	ial	Pro _.	ject	Туј	ое			_
REQUIRED for a Plan Review				. Suite					ated)		s a structure)			unheated
Provide <u>designs and required documents in PDF format</u> as indicated by the unshaded boxes for the project (shaded box means not required). A plan review must be completed by PBI <u>before</u> a building permit is issued.	Housing Unit	/ Post-Move	Mobile (Manufactured) Home	ng Space / Sec	uctural or egress)	elopment	d or enclosed)	ge (unheated)	cc. Bldg. (unheated)	(unheated)	(if collapse affects	placement	(PV or Hot Water)	Storage only - no living space & unheated
E-mail plans and documents in PDF format to the <u>municipal office</u> . Requirements may vary for unique or larger projects. Please consult with PBI.	New Dwelling / Housing Unit	New Dwelling / Housing Un RTM / Modular / Post-Move		Addition / Living Space / Sec.	Renovation (structural or egress)	Basement Development	Deck (not covered or enclosed)	Attached Garage (unheated)	Det Garage / Acc. Bldg.	Pole Building (unheated)	Retaining Wall	Foundation Replacement	Solar Panels	Storage only
Site Plan (e.g. lot size & shape; indicate North; project size on lot, distance to all property lines, indicate what borders each property line, label streets, etc.)				,				*	*	*				_
Building Plans (e.g. floor plans, exterior elevations, cross sections, structural details, window & door types, sizes & locations, stair configurations, material lists, specs, etc.)														
Energy Code Forms (applicable to compliance option, code edition & climate zone)														
Building Designs stamped by an engineer (project specific for intended use*)														
Foundation Designs stamped by a structural engineer (site specific)														
Geotechnical Report (if required by zoning bylaws or engineer recommendation)														
PBI Specifications sheet (plus all information requested in the sheets)														
Information Below is Required BEFORE THE FRA	MIN	G II	NSP	ECT	ION	ı								
Engineer-stamped roof truss designs & layouts (NBC compliant)														
Engineer-stamped floor truss and/or LVL designs & layouts														
Fireplace or Wood Stove Manufacturer Specifications														
Residential Mechanical Ventilation Design Summary														
* Pole Building (Please detail intended use. Note if vehicles will be repaired in the buildi	ing, if	f build	ding i	s for	perso	nal c	or bus	sines	s use	, etc.	.)			\neg
	J, "		9.								,			

* Please note that failure to receive an emailed report or related documents does not release the property owner (s) from their responsibility to comply in all regards with the building standards (Saskatchewan Construction Code Act, Municipal Building Bylaws, and National Building Code of Canada).

* I declare that I am the owner of this property, and I will notify PBI of any email changes if applicable.

Date:

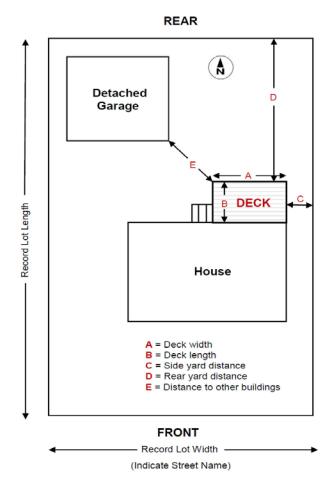
PBI - Rev. Dec 31, 2022



Deck - PBI Specifications

Owner Name:		Municipality:	
Owner: (Cell) (306)	(H) <u>(</u> 306)	Jobsite Address:	
(1) Provide a SITE PLAN s	ketch below or on a separa	ate sheet and note the following:	
☐ Draw the property (lot)	shape (rectangular, pie-shap	pe, etc.)	
☐ Indicate the North direct	on.		
Note the lot dimensions	(indicate ft or m): Front/Re	ar (width) / Side Yard (length)	
Label the street/road na	me in the front yard.	, ,	
Note what borders the p	property on each side (lane,	neighbour, street, park, etc.)	
Draw the house on the le	ot (to scale)	,	
Draw the size, shape &	location of deck on the lot (to scale), including stairs.	
Note the deck dimension	ns (ft or m) - (A) Width (rear	facing) / (B) Length (side facing)	
—	, , , ,	r (D) property lines (ft or m)	
—	is on the same lot (é.g. detac	· / · · · · · /	
	` ` `	ings (E) on the same property.	
	ecking material (horizontal	• • • • • • • • • • • • • • • • • • • •	

My Site Plan Example



Please call PBI at (306) 536-1799 if you have any questions.

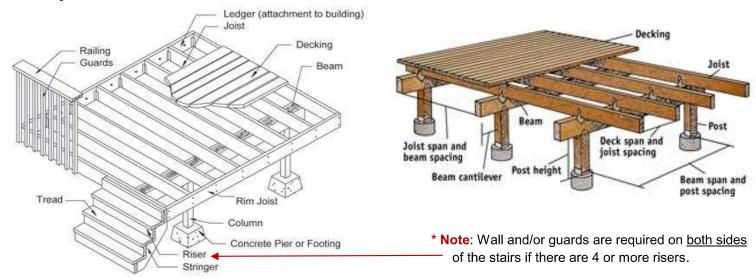


(2) Provide a SKETCH of the deck plan on a separate sheet, indicating:

	Dimensions of deck (length, width, and height above ground)
	Label ledger board location
	Direction of joists (note joist size, spacing and span)
	Size of joist cantilever (length of joist overhang past beam)
	Location of columns (note column size and spacing)
	Foundation type supporting columns (note type, size, and depth)
	Direction of beams (note beam size and number of plies)
	Location and width of stairs (minimum stair width must be 36")
	Number of stair risers and riser height (rise must be between 5" to 7-7/8" high and be of uniform size for all steps)
	Width ("run") of stair treads (tread must be between 10" - 14" wide and be of uniform size for all steps)
	Height of guards (minimum guard height is 36" with no openings larger than 4". Guards may be required on both sides of stairs.)
П	Direction of decking (note decking type and thickness)

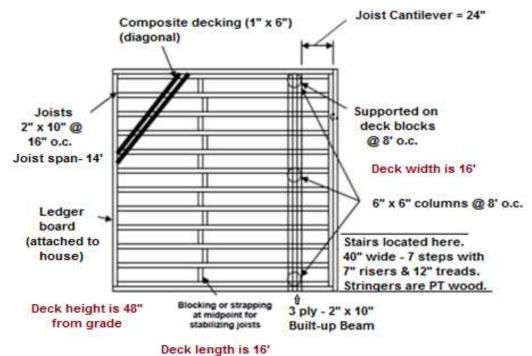
Summary of Terms:

How to Measure Distances:



Below is an <u>example</u> of how to draw and label your deck plan. □ Include all information requested above.

*** Also complete the checklist on page 3 and submit with your deck plan.





Owner Name:	Municipality:
Owner: (Cell) (306) (H) (306)	Jobsite Address:
(3) Complete ALL information below and submit wit	h your deck plan:
Support: ☐ Attached to dwelling or other building (ledger board) ☐ Detached	Foundation Support: (NBC 9.12.2.2. & 9.23.6.2.) Deck blocks / pier blocks Concrete pad: Length: x Width:
Walking Surface Height Above Grade/Ground:	Concrete pad: Thickness: Depth:
☐ 24" or less (No guards or stair handrails required)	Screw piles: Helical Size: Depth:
☐ 24.1" - 72" (36" high guards and stair handrails required) ☐ Over 72" (42" high guards, stair handrails and piles required) ☐ Over 13'-9"	Other: Adjustment provided to relevel deck. Indicate how:
Clearance from Deck to Overhead Wires:	Beam Size: No. of Plies
feet (from walking surface to wires)	☐ 2" x 6" ☐ 2 ply
Joist Size: Joist Spacing: □ 2" x 6" □ @ 12" o.c. □ 2" x 8" □ @ 16" o.c.	☐ 2" x 8" ☐ 3 ply ☐ 2" x 10" ☐ 4 ply ☐ 2" x 12" ☐ 5 ply ☐ Other:
□ 2 " x 10" □ @ 24" o.c.	☐ Other.
☐ 2" x 12" Joist Span: (Beam Spacing) (Distance between beams or house to beam) ☐ Up to 8 ft. ☐ 14' - 16' ☐ 8' - 10' ☐ 16' - 18'	Beam Span: (Column Spacing) (Distance between columns supporting beams) ☐ Less than 6' ☐ 10' - 11' ☐ 6' - 8' span ☐ 11' - 12' ☐ 8' - 9' ☐ 12' - 13' ☐ 9' - 10' ☐ 13' - 14' ☐ Other:
☐ 10' - 12' ☐ 18' - 20' ☐ 12'- 14' ☐ Over 20 ft - see Span Table	Other.
Deck Joist - Sizing Table	Beam Cantilever: (beam overhang distance past column)
Joist Span @ 12" oc @ 16" oc @ 24" oc Up to 8' 2"x 6" 2"x 6" 2"x 6"	inches
8' - 10' 2"x 6" 2"x 6" 2"x 8" 10' - 12' 2"x 8" 2"x 8" 2"x 8" 12' - 14' 2"x 8" 2"x 10" 2"x 10" 14' - 16' 2"x 10" 2"x 10" 16' - 18' 2"x 12" 2"x 12" 18' - 20' 2"x 12"	Decking Material Type: ☐ Wooden Deck Boards (Treated or Cedar) ☐ Composite ☐ Vinyl ☐ Other:
Over 20' see span table Joist Cantilever: (joist overhang distance past beam) inches	Stair Stringers Made of: Pressure Treated Lumber Metal Other:
Column (Post) Size:	Number of Stair Risers:
□ 2" x 8" □ 3 ply	□ 0 - 3 □ 4 - 9 □ 10 or more
☐ 2" x 6" ☐ 2 ply ☐ 2" x 8" ☐ 3 ply ☐ 2" x 10" ☐ 4 ply ☐ 2" x 12" ☐ 5 ply ☐ 4" x 4" ☐ 6" x 6" ☐ Steel telepost ☐ Other:	Building Roof Over Deck? No Yes-Trusses (Engineer foundation & roof truss designs req'd. Yes-Rafters (Engineer foundation designs are required.)
Column (Post) Height: Less than 24" 24" - 48" 48" - 72" Over 72" (requires piles for foundation support)	Deck Enclosure? (If yes, indicate if insulated or not) ☐ No ☐ Yes - Wood frame enclosure ☐ Yes - Manufactured sunroom enclosure ☐ Insulated ☐ Not insulated